MORNSUN[®]

2W, Fixed input voltage, isolated & unregulated single FEATURES output

HORDSUN Hosperate rooms Protection RoHS CE

• Continuous short circuit protection

- Efficiency up to 80%
- Operating temperature range: -40°C to +85°C
- Isolation voltage: 6K VDC
- DIP/SMD package
- Internal surface mounted design
- International standard pin-out

H_RN-2W & H_LT-2W series is specially designed for applications where an isolated voltage is required in a distributed power supply system. It is suitable for

1. Where the voltage of the input power supply is stable (voltage variation: ±10%Vin);

2. Where isolation is necessary between input and output (isolation voltage \leq 6000VDC);

3. Where do not has high requirement of line regulation, load regulation and the ripple & noise of the output voltage;

Such as: pure digital circuits, low frequency analog circuits, and IGBT power device driving circuits.

Part No.	Input Voltage (VDC)	Voltage (VDC) Output		Efficiency	Max. Capacitive	
	Nominal (Range)	Output Voltage (VDC)	Output Current (mA)(Max./Min.)	(%, Min ./Typ.) @ Full Load	Load (µF)	Certification
H0503RN-2W		3.3	600/60	67/71	220	
H0505RN-2W		5	400/40	74/78		CE
H0509RN-2W	5	9	223/22	76/78		CE
H0512RN-2W	(4.5-5.5)	12	167/17	74/78		CE
H0515RN-2W		15	133/13	74/78		CE
H0505LT-2W		5	400/40	74/78		CE
+1205RN-2W	-	5	400/40	75/79		CE
H1206RN-2W		6	334/34	75/79		
11212RN-2W		12	167/17	75/79		CE
-11215RN-2W	12 (10.8-13.2)	15	133/13	76/80	220	CE
H1205LT-2W		5	400/40	75/79		CE
H1212LT-2W		12	167/17	75/79		CE
H1215LT-2W		15	133/33	76/80		CE
H2405RN-2W		5	400/40	73/77		CE
H2415RN-2W		15	133/13	76/80		CE
H2403LT-2W	24 (21.6-26.4)	3.3	400/40	69/73		
H2405LT-2W	(21.0-20.4)	5	400/40	73/77		CE
H2415LT-2W		15	133/13	76/80		CE

Input Specifications					
Item	Operating Conditions	Min.	Тур.	Max.	Unit
	5V input		564/65		mA
Input Current (full load / no-load)	12V input		210/30		
	24V input		109/10		
	5V input	-0.7		9	VDC
Surge Voltage (1sec. max.)	12V input	-0.7		18	
	24V input	-0.7		30	
Deflected Disula Coment	3.3V/5V input		20		mA
Reflected Ripple Current	Other input		5		
Input Filter			Capac	tor filter	

MORNSUN®

MORNSUN GUANGZHOU SCIENCE & TECHNOLOGY CO., LTD.

DC/DC Converter H_RN-2W & H_LT-2W Series

MORNSUN[®]

Item	Operating Conditions		Min.	Typ.	Max.	Unit
Output Voltage Accuracy			See tolerance envelope graph (Fig. 1)			
Line Degulation	Input voltage change: ±1%	3.3V output			±1.5	
Line Regulation		Other output			±1.2	
	10%-100% load	3.3VDC output		15	15	
Load Regulation		5V/6VDC output		12		%
		9VDC output		9		
		12VDC output		8		
		15VDC output		7		
Ripple & Noise*	20MHz bandwidth			150	200	mVp-p
Temperature Drift Coefficient	100% load				±0.03	%/ ℃
Output Short Circuit Protection				Continuous,	self-recovery	1

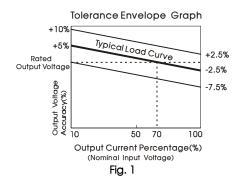
Note: * Ripple and noise tested with "parallel cable" method, please see DC-DC Converter Application Notes for specific operation methods.

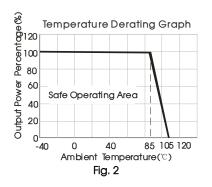
Item	Operating Conditions	Min.	Typ.	Max.	Unit	
Isolation Voltage Input-output, with the test time of 1 minute and the leak current lower than 1mA		6000			VDC	
Isolation Resistance	Input-output, isolation voltage 500VDC	1000			MΩ	
Isolation Capacitance	Input-output, 100KHz/0.1V		10		pF	
Operating Temperature	Derating if the temperature \ge 85° C, (see Fig. 2)	-40		85	° C	
Storage Temperature		-55		125		
Casing Temperature Rise	Ta=25° C		15	25		
Pin Welding Resistance Temperature	Welding spot is 1.5mm away from the casing, 10 seconds		-	300	-	
Reflow Soldering Temperature		at 217℃. For	Peak temp.≤245°C, maximum duration time≤60s at 217°C. For actual application, please refer to IPC/JEDEC J-STD-020D.1.			
Storage Humidity	Non-condensing			95	%	
Switching Frequency	100% load, nominal input voltage		80		KHz	
MTBF	MIL-HDFK-217F@25°C	3500			K hours	

Physical Specifications				
Casing Material	Black flame-retardant he	Black flame-retardant heat-proof epoxy resin (UL94-V0)		
Daekage Dimensions	H_RN-2W	23.86*18.00*7.80mm		
Package Dimensions	H_LT-2W	23.86*18.10*8.00mm		
Weight	5.5g (Typ.)	5.5g (Typ.)		
Cooling Method	Free air convection			

Product Characteristic Curve

MORNSUN





MORNSUN GUANGZHOU SCIENCE & TECHNOLOGY CO., LTD.

2015.09.06-C/2 Page 2 of 4

MORNSUN Guangzhou Science & Technology Co., Ltd. reserves the copyright and right of final interpretation



Design Reference

1. Typical application

If it is required to further reduce input and output ripple, a filter capacitor can be connected to the input and output terminals, see Fig.3. Moreover, choosing suitable filter capacitor is very important, start-up problems may be caused by too large capacitance. To ensured the modules running well, the recommended capacitive load values as shown in Table 1.

The simplest device for output voltage regulation, over-voltage and over-current protection is a linear voltage regulator with overheat protection that is connected to the input or output end in series (Fig.4).



Recommended capacitive load value table (Table 1)

Vin (VDC)	Cin (µF)	Vout (VDC)	Cout (µF)
5	4.7	3.3/5	10
12	2.2	9	4.7
24	1	12	2.2
		15	1

It is not recommended to connect any external capacitor when output power is less than 0.5W.

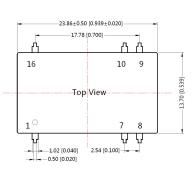
2. Output load requirements

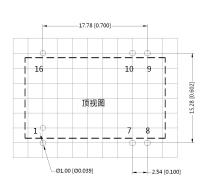
To ensure the module work efficiently and reliably, during the operation, the min. output load should be no less than 10% of the full load. If the actual output power is low, please connect a resister to the output terminal in parallel, with a recommenced resistance which is 10% of the rated power, and derating is required during operation.

3. For more information Please find the application notes on www.mornsun-power.com

Dimensions and Recommended Layout

H_RN-2W series





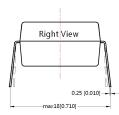
THIRD ANGLE PROJECTION

-

Note: Grid 2.54*2.54mm

95]	 Front View	
<pre><max>12 <7.80 [0.307]- 7.50 [0.295]-</max></pre>		

Note: Unit: mm[inch] Pin section tolerances: ±0.10[±0.004] General tolerances: ±0.25[±0.010]



Pin-Out			
Pin	Function		
1	GND		
7	NC		
8	NC		
9	+Vo		
10	0V		
16	Vin		

NC: No Connection

MORNSUN®

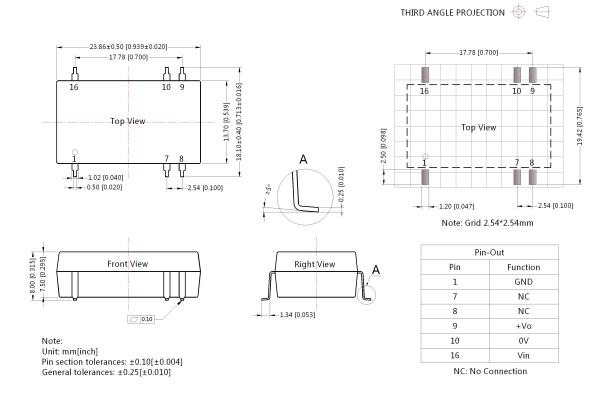
MORNSUN GUANGZHOU SCIENCE & TECHNOLOGY CO.,LTD.

2015.09.06-C/2 Page 3 of 4

MORNSUN Guangzhou Science & Technology Co., Ltd. reserves the copyright and right of final interpretation



H_LT-2W series



Notes:

- 1. Packing Information please refer to 'Product Packing Information'. Packing bag number: 58200027;
- 2. If the product is operated under the min. required load, the product performance cannot be guaranteed to comply with all performance indexes in this datasheet;
- 3. The max. capacitive load should be tested within the input voltage range and under full load conditions;
- 4. Unless otherwise specified, data in this data sheet should be tested under the conditions of Ta=25° C, humidity<75% when inputting nominal voltage and outputting rated load;
- 5. All index testing methods in this datasheet are based on our Company's corporate standards;
- 6. The performance indexes of the product models listed in this manual are as above, but some indexes of non-standard model products will exceed the above-mentioned requirements, and please directly contact our technicians for specific information;
- 7. We can provide product customization service;
- 8. Specifications of this product are subject to changes without prior notice.

MORNSUN Guangzhou Science & Technology Co., Ltd.

Address: No. 5, Kehui St. 1, Kehui Development Center, Science Ave., Guangzhou Science City, Luogang District, Guangzhou, P. R. ChinaTel: 86-20-38601850-8801Fax: 86-20-38601272E-mail: info@mornsun.cn



MORNSUN GUANGZHOU SCIENCE & TECHNOLOGY CO.,LTD.

2015.09.06-C/2 Page 4 of 4